Masa GmbH, 56626 Andernach, Germany

# New control concepts to increase efficiency in concrete block and paver production

Masa is working on a new intelligent plant control system in a promising research and development project. The aim is to achieve a more harmonious production process, reduced wear and improved energy efficiency, thereby increasing the overall productivity of a concrete block and paver making plant. The Masa engineers and programmers will present the initial results at bauma 2025.

The project originated from a bachelor's thesis in electrical engineering, which was graded A (very good) by the Koblenz University of Applied Sciences. Based on the analysis of speed profiles using distance-time diagrams, the thesis focused on optimising the motion profile of the finger car, one of the key components in the block making plant.

Michael Dolon, Head of Electrical Department, saw great potential in this bachelor's thesis submitted by dual student Evelyn Lepp: "The results of the thesis pointed the way for the start of a promising development project. It is also a great benefit for us that Evelyn Lepp is now developing the results and ideas of her work as a Masa engineer and driving this project forward."

#### On the way to an optimised control concept

The bachelor thesis dealt with the question how reducing downtimes and optimising the motion profile of the finger car can lead to an increase in efficiency in the production.

In summary, the analyses showed that the current motion profile of the finger car, which is based on fixed acceleration times and braking distances, can be optimised. The constant use of the maximum permissible speeds of the finger car leads to avoidable waiting times.

To achieve optimised motion profiles and a reduction in downtimes, Evelyn Lepp designed an adaptive speed control system using a jerk-limited motion profile of the finger car.

The results of the bachelor's thesis were so promising that Masa launched its own R&D project. The path to the new control concept comprises several steps with currently different stages of development.

### Step 1: The jerk-limited motion profile as the key to intelligent plant control

The new concept is based on a jerk-limited motion profile. In general, a motion profile describes the motion of a system, which is determined by various control parameters. In a trapezoidal motion profile, the system accelerates from zero to its maximum speed, maintains this speed for a certain time (or distance) and then decelerates back to zero. The jerk, defined in kinematics as the instantaneous time rate of change of the acceleration of a body, leads to abrupt movements at the transition points. These abrupt movements cause unwanted vibrations that reduce the positioning accuracy.

The aim of a jerk-limited motion profile is to make the movement of the system as smooth as possible. Abrupt changes in speed are avoided by limiting the jerk during acceleration and braking.

The optimised control has decisive advantages for the components of the production plant: Jerk limitation mechanically reduces the load on the drive shafts, gears, and bearings. Electrically, high short-term peak currents caused by abrupt changes in acceleration are avoided. In addition, the risk of the concrete products tipping over on the production board is reduced.

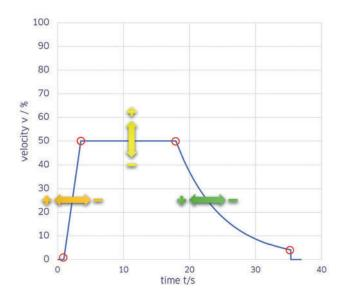
The new control system also allows for simplified handling: the entire motion profile is now created automatically by setting the speed. This reduces the overall time and increases the efficiency of the finger car.

Figure 1 shows an example of a previous and a jerk-limited motion profile of a finger car movement.

In summary, the jerk-limited motion profile proves to be effective in several respects:

- Minimised wear on the finger car by reducing the mechanical load
- Increased efficiency by reducing short-term current peaks that can be caused by abrupt changes in acceleration

CPI – Concrete Plant International – 2 | 2025 www.cpi-worldwide.com



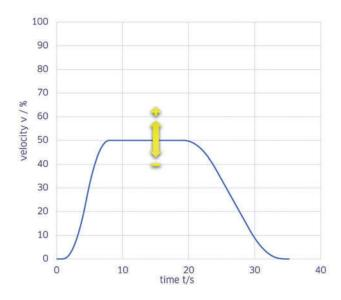


Fig. 1: Comparison of previous (left) and jerk-limited (right) motion profile

- Reduction of mechanical vibrations
- Reduced risk of concrete products tipping over on the production boards
- Shorter movement times

#### Step 2: Adaptive speed adjustment/ECO mode

The next step in the new control concept is the development of an algorithm for adaptive speed adjustment for the finger car.



#### www.masa-group.com

At Masa, we think of nothing but concrete - and how to shape it for the building materials industry. With the machines developed and built by us, you can produce excellent concrete blocks, pavers or landscaping products, aerated concrete blocks and (reinforced) panels as well as sand-lime bricks. In other words, we are real concrete heads with a passion for reliable, high-performance machines.

Marc, one of our concrete heads, ensures with his precise work the high quality of our Masa Multi Colour System. Low-maintenance stainless steel silos, load cells for each silo as well as pivoting belts and a frequency-controlled collecting belt allow high-precision concrete positioning right into the mold. When it comes to high quality recipecontrolled repeatability, just ask the concrete heads.

high-performance concrete block making machines.

#### **CONCRETE PRODUCTS & CAST STONE**

Within the production plant, the finger car coordinates the removal of the fresh concrete products from the elevator, the storage and retrieval in the curing chambers and the transfer of the cured products to the downstream area with a minimum of one dry side. For this purpose, the finger car receives the request "Fill curing chamber" from the wet side and the request "Empty curing chamber" from the dry side, whereby only one request can be served at a time. A prioritisation of the requests in favour of productivity is considered.

#### Intelligent finger car request

The control system continuously analyses the upcoming requirements of the finger car and can therefore react to changes or actual demand at an early stage. In the event of a predicted standstill phase, the control system dynamically adjusts the speed. The reduction in speed leads to energy savings and thus optimises energy efficiency.

To determine the optimum speed of a system, a balance must be struck between various factors. The optimum speed is the one that maximises the overall efficiency of the drivetrain.

The next step in the new concept is therefore to adaptively adjust the speed of the finger car. However, the control system now also differentiates between two scenarios: At high-capacity utilisation, when the finger car has to process many orders in a short time, the control system runs at the maximum permissible speed to ensure the production flow. In contrast, when the workload is lower, the control system does not simply reduce the speed. Instead, in ECO mode, the calculated optimum drive speed is considered, and down-times are accepted in order to achieve greater efficiency.

#### **Current status**

The intelligent plant control concept has already been tested using simulations and compared with the previous control

concept. A further load test under real conditions on a finger car in a customer plant is currently being prepared. In the future, other components will also be included in the intelligent plant control system. For this reason, the Masa team also carried out live tests on a cubing device. Here too, the results were extremely promising.

#### **Prospects**

Among other things, Masa engineers are currently working on transferring the new concept to other areas of the entire plant. The aim is to realise the advantages already achieved with the finger car there as well.

#### **Harmonious operation**

By coordinating the speeds of the individual machine components, unnecessary interruptions are reduced. This leads to a smoother production process and increases overall productivity.

#### Less wear

Slower and jerk-limited movements reduce the mechanical load on the machine components. This leads to a longer service life for the components.

#### Improved energy efficiency

By adapting the speed to the actual demand and avoiding interruptions, energy consumption is reduced.

Another approach is the visualisation of energy consumption within a production plant (Fig. 3). Optionally available intelligent measuring systems can be used to measure energy consumption. The so-called smart meters record the voltage, current, power factor and output digitally and in real time. A module for visualising energy consumption is currently in the planning phase at Masa.

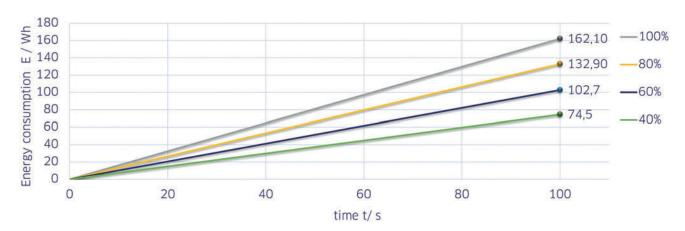


Fig. 2: A reduction in speed also has an impact on energy consumption. The figure illustrates the energy consumption of another key component of the production system: the cubing device. The measurement results at different speeds were determined using smart meters in a customer plant.

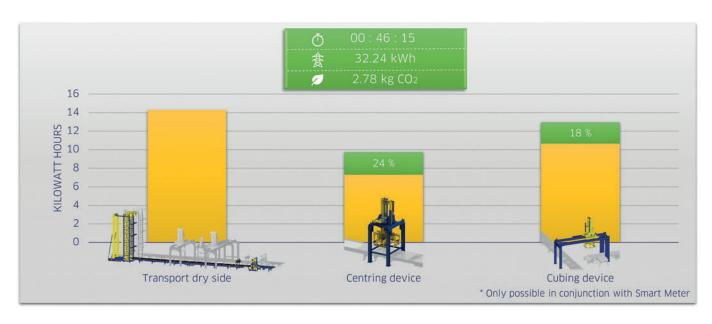
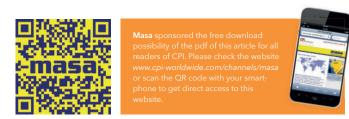


Fig. 3: Draft of a visualisation: energy consumption (yellow) and savings with adaptive speed adjustment (green)



Masa will present the initial results of this R&D project at bauma 2025. The development team will be available to answer any questions at stand B1.347.

#### **FURTHER INFORMATION**

## Milestone to your success.

Masa GmbH Masa-Str. 2 56626 Andernach, Germany T+49 2632 9292 0 F+49 2632 9292 11 info@masa-group.com www.masa-group.com



